

There are six activities to choose from.

Find one or more activities that would benefit your students.

Work through your chosen activities before and/or after your Silent Disco.

4

Pay attention to the page borders, these show you which pages are a part of the same activity.

The borders change with every new activity.

Words underlined in **black** are clickable links.



There are six activities to choose from:

- 1. Enjoying Music Music in Different Ways, Word Search
- 2. Variations Alphabets, Scattergories
- 3. Sounds Find the Sounds, Sound Search Sheet
- 4. Loud City Read My City Speaks, Performance
- 5. Loud Beach Read This Beach is Loud!, Make Sounds, Descriptive Words Activities
- 6. Music Genres Listen to Genres, Matching Music Genres

Activity 1 - Enjoying Music

what aux to someone near you about: What are the different ways we can enjoy music?



How can we make music?

How can we listen to music?

How can we move to music?

We can make music in many different ways

Some ways include:

With digital technology



With instruments



With our voice



With our bodies




We can listen to music in many different ways

Some ways include:

Singing along



With headphones



With a vibration device



Watching it live




We can move to music in many different ways

Some ways include:

Moving gently by yourself




With a prop



Dancing with other people



Following others



WORD SEARCH

This activity focuses on words that are commonly associated with music.



There are 3 different versions of this activity.

Each version is labeled as a phase and they become more complex.

Activity 1: Word Search Phase 1
Activity 2: Word Search Phase 2
Activity 3: Word Search Phase 3

Pick a phase that works best for your students.

There is an answer sheet included for each phase.

Phase 1

• Word Sear

Word Search
 Answer sheet

Phase 2

Word SearchAnswer sheet

Dhasa 0

Word SearchAnswer sheet

Click on the 'Word Search' image above to download the file

MUSIC WORD SEARCH 3

P E R F O R M

M S U A P D U

D A N C E E S

I S N L Y C I

S A S I N G C

C P M U S C O

O A R T I S T

music disco artist dance sing perform

MUSIC WORD SEARCH 2

M U S I C M U S D I A C
I O O H E M H A I M R D
N C U C D Y E A S S T I
S O N H L T A L C S I P
T M D O P U D G O A S E
R P V R D N P A R D T R
U O N U T E H M N V Y F
M S U S E C O D O C H O
E E G H M P N O S T E R
N G E N R E E P H O N M
T U N I L I S T E N C H
G V O I C E I D S I N G

music headphones sound perform artist instrument chorus voice disco

MUSIC WORD SEARCH 3

L D F W M Q Q B S C X R G Y U B F Z U A
L J L U N P U S T I L S T E N O M A K E
B G S I Q I I N Q U G E O K M S H S I T
U S B H E N E M S L N V S O X K M A F F
L H I E O S T J U I A K O K N T U D F P
L D R A O T N P W S L S A I C H D I B E
W E F D N R J V N J I E X S C D G S R R
E T O P N U Y R B I W C N T J E E C Q F
K N L H M M R D N D I G I T A L N O X O
Q J L O I E D P M O X R O W M C R A I R
U R O N G N Z C N U L B H U U K E F N M
M L W E X T Z F S O F I F Y W X T J P A
O E Q S L P S I N G J F S A T P Z P O S
V D I A O R H N M W Q O L T R H T K O H
E A C Q U O F C O M P O S E E T M Z C A
C N V H D P B U S L B O D Y D N I I L R
E C J R O L H O Z O D I D G E Q K S C P
W E P F H R E E J C U X I Y H D L T T X
G B Y H J T U D A D L N M E L O D Y T Y
F T U N E N M S B R L W D G M X T V C V

music headphones instrument tune sound dance listen body melody silent
compose move voice chorus loud
genre sing digital dull quiet
artist disco make sharp rhythmic

Activity 2 - Variations

Just as there are many different sounds we can make on the same instrument, we can also make different sounds with our voice.

We are going to use the alphabet to explore different ways of using our voice.

ABCDEF GHIJKLM UVWXYZ

Try performing the alphabet while:

- 1. speaking
- 2. singing
- 3. whispering
- 4. shouting
- 5. using a funny voice
- 6. singing like a rock star.

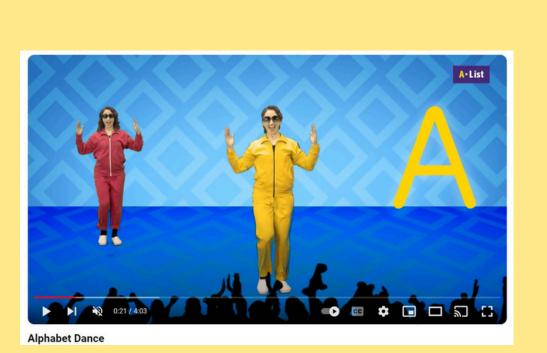
Which variation did you like best and why?

TABCDEF G HIJ KLM NOP GRST U V WXYZ ABCDEF G HIJ KLM NOP GRST

Here we have six different versions of the alphabet. Listen to each one and see how the artists have made each version sound very different.




Emma Memma



A*List



The Wiggles



Munson Music Live



The Wizz Club



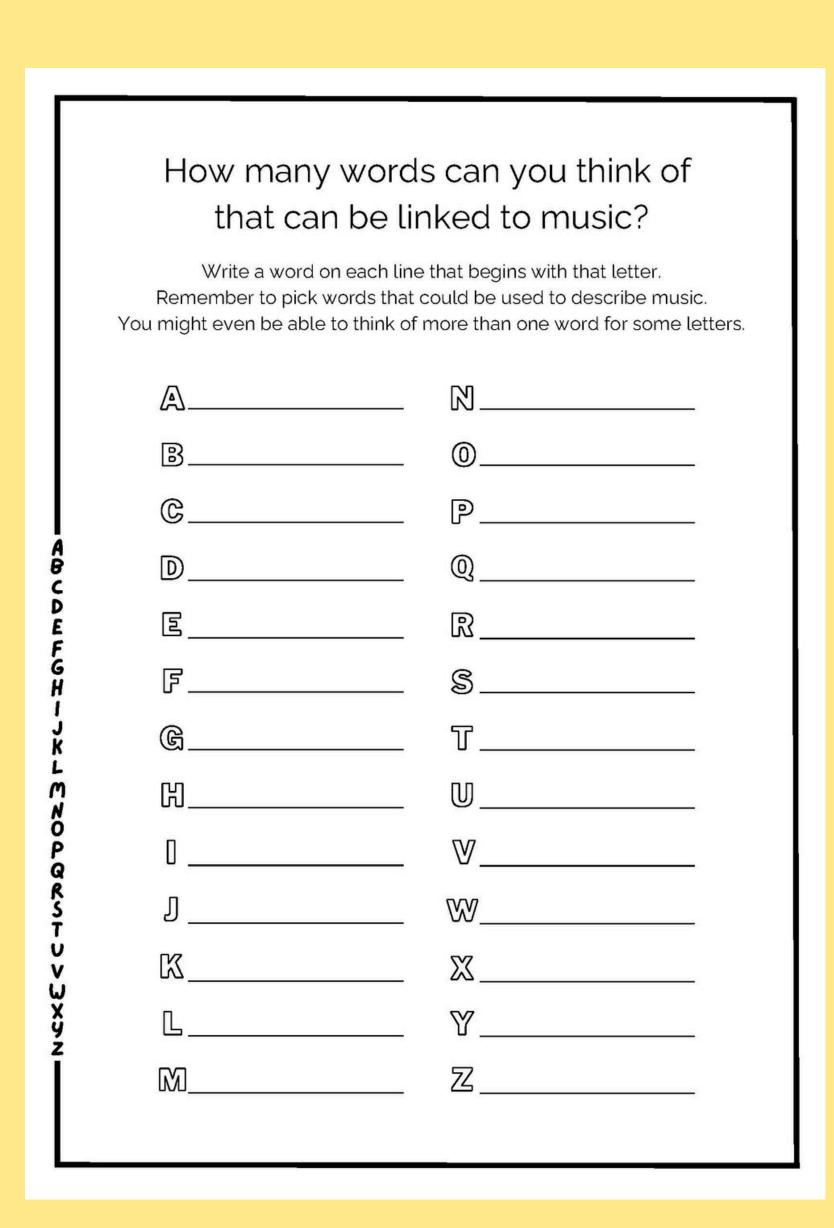
Bounce Patrol

Alphabet Discussions

Version	Link	Learnings
Emma Memma	https://www.youtube.com/ watch?v=Twh9r1XUTs4	Learn the letters of the alphabet in Auslan.
<u>The Wiggles</u>	https://www.youtube.com/ watch?v=yJtNLPhDtJw	What is a group of musicians playing together called? (A band) What instruments can you see? (Electric guitar, keyboard, drum set)
<u>The Wizz Club</u>	https://www.youtube.com/ watch?v=aDpU_85YXoY	What genre of music is this? How is it different from other styles? What instruments do you think they used?
<u>A*List</u>	https://www.youtube.com/ watch?v=VloEiK4Ihj8	Why do they repeat each letter instead of only saying it once? What type of music can you hear?
<u>Munson Music Live</u>	https://www.youtube.com/ watch?v=wBcFWIyuwSE	What instrument can you see? Why are the letters (G, C and D) above the alphabet? How/why does he change the song at the end?
Bounce Patrol	https://www.youtube.com/ watch?v=XC6wQQHo8uU	What are the different ways they sing? (All together, boys, girls, quiet, loud)

TABCDEF G HI J KLM NOP GRST U V WXYZ ABCDEF G HI J KLM NOP GRST

Music Scategories



Click on the 'Musical Scategories' image to the left to download the file

TABCDEF G HI J KLM NOP GRST U V WXYZ ABCDEF G HI J KLM NOP GRST

Activity 3 - Sounds

Pick any picture book, look for all the different sounds that items on the pages could be making. List those sounds on your sheet.

What sounds can you see on these pages?



Did you find any of these sounds?



Sound Search Sheet

	SEARCH
Record the item the sound that it could be making.	Look for all the different sounds that items on the pages could be making.
ltem	Sound
Bird	Chirping
Leaves	Rustling
Dog collar	Clinking

Examples

Activity 4 - Loud City

Have you ever thought of the world as being loud?

The girl in this book is vision impaired and has to rely on her other senses each day. She focuses on the sounds her world makes to help navigate her city.

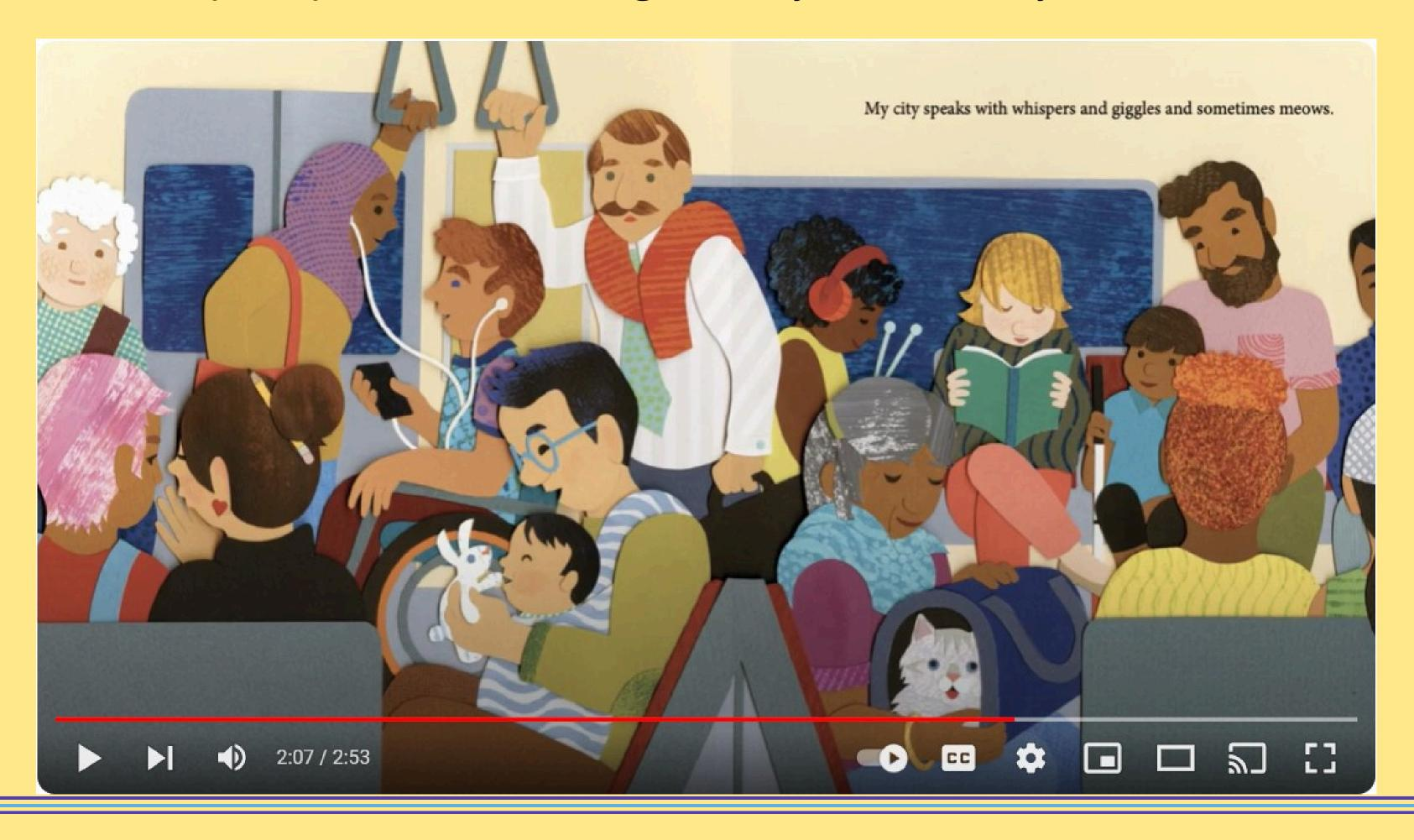




My City Speaks

Pause at 2:07 and talk about:

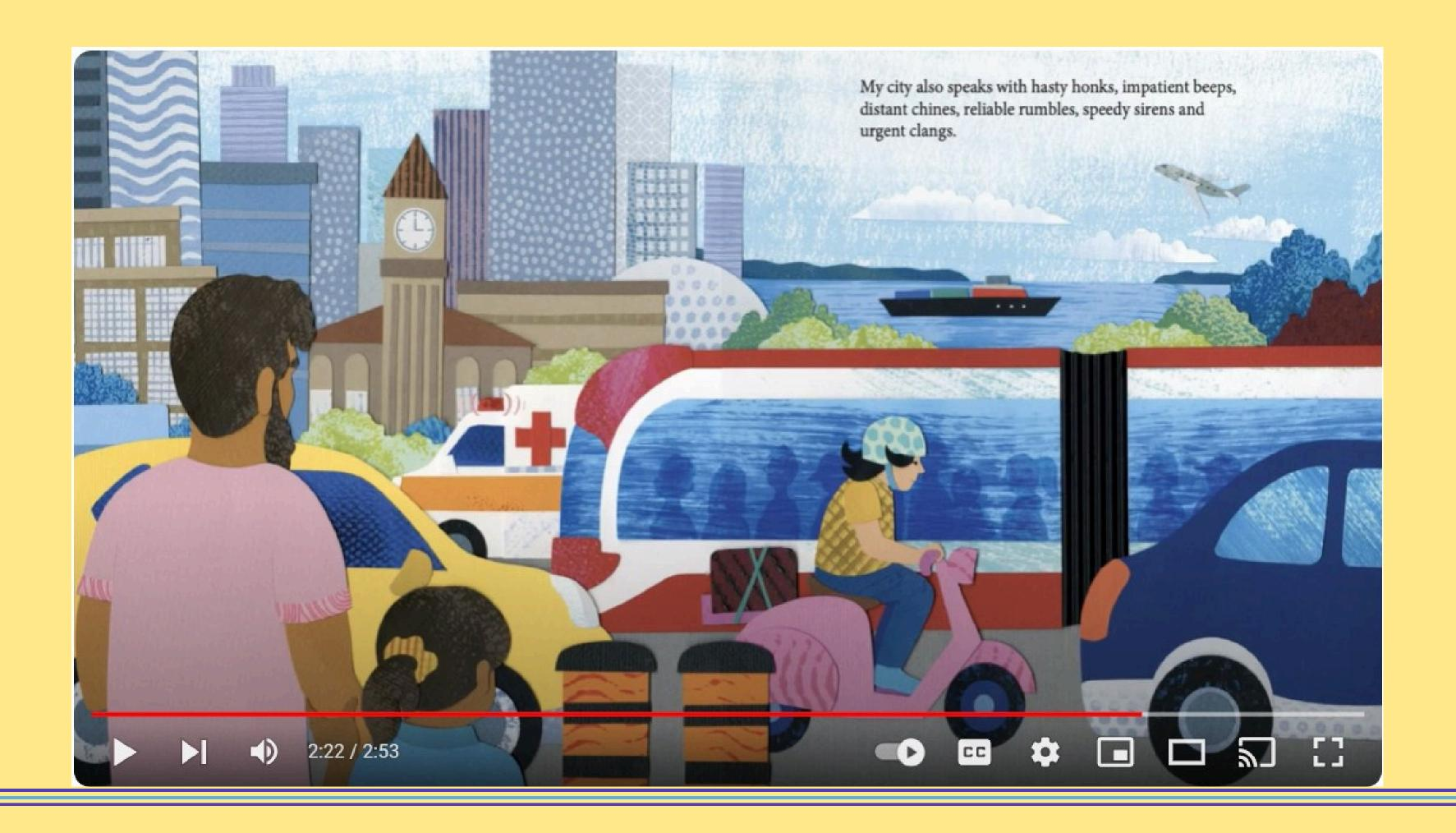
- What might people be listening to on their headphones?
- What sounds could the people on the train hear?
- Would people be talking softly or loudly?



My City Speaks

Pause at 2:22 and talk about:

- What different sounds might the girl be able to hear?
- Can you make that sound?



Your turn to perglorm

Individually or in a small group, compose a short musical piece based on a sound that you might hear every day.

Perform your piece for the class.

The class then guess what your sound is.

You may use items from your area to help create your sounds.



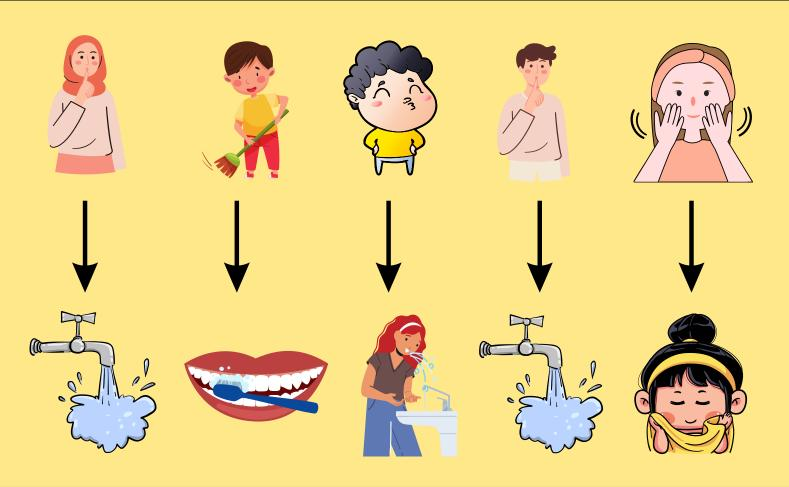
Sample Scenario: brushing your teeth



- using your mouth, create the "shhh" sound to imitate the tap water running
- 2 rub a broom back and forth on the ground to represent the toothbrush in your mouth
- 3 use your mouth to make the "pah" sound to portray spitting out the toothpaste
- 4) using your mouth, create the "shhh" sound again to imitate the tap water running
- 5 say "pat pat" to represent drying your face and hands

Sample Scenario: brushing your teeth

Item	Action	Represents
mouth	create the shhh sound	tap water running
broom	rub back and forth on the ground	toothbrush brushing against teeth
mouth	"pah" sound	spitting out toothpaste
mouth	create the shhh sound	tap water running
mouth	"pat pat"	drying hands and face

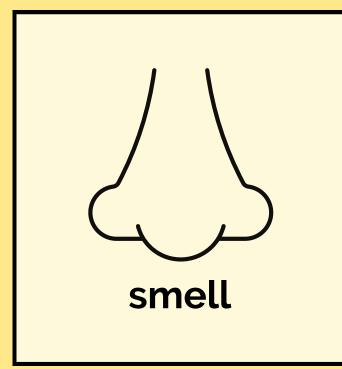


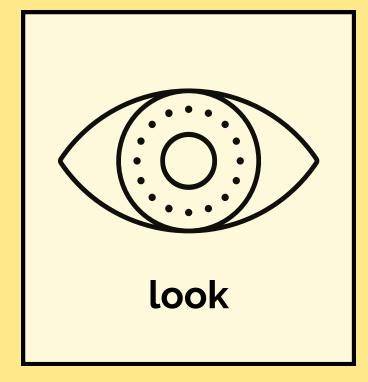
Activity 5 - Loud Beach


How would you describe the beach? What senses do you use when you are at the beach?

What does the beach...











...like?

Which sense do you use most at the beach? Why?

This Beach is Loud!

This Beach is Loud!

Have you ever thought of the beach as loud?
What sounds can you hear at the beach?
Would the beach seem louder/quieter to different people?



This Beach is Loud!

Pause at 1:20

What sounds can you see on this page?



This Beach is Loud!

Pause at 1:27, 2:49 & 3:50

- What sounds can you see?
- What is making these sounds?
- Would these sounds be:

quiet, loud, frustrating, pleasant, rhythmic, muffled, monotonous, dull or sharp?









Now it is your turn to make a:

quiet

loud

frustrating

pleasant

rhythmic

muffled

monotonous

dull

sharp

sound!

DESCRIPTIVE WORDS

Activities

These activities focus on 9 words that can be used to describe sounds.

monotonous rhythmic frustrating pleasant quiet loud muffled dull sharp

There are two activities - both offer a different version.

Activity 1: Match The Sound Activity 2: Draw The Sound

Pick an activity that works best for your students and then read through the <u>definitions</u>.

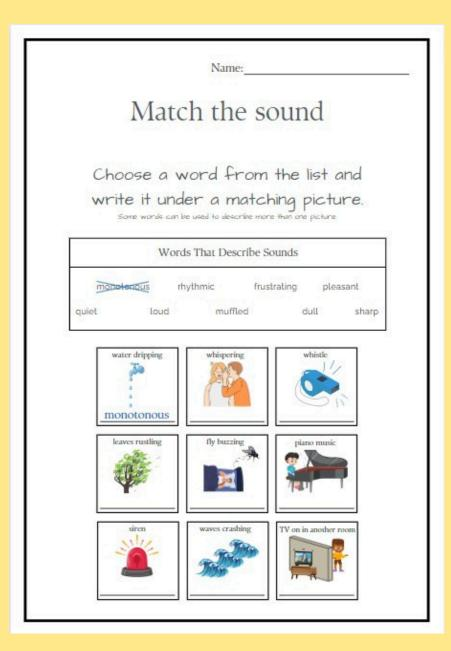
Match The Sound

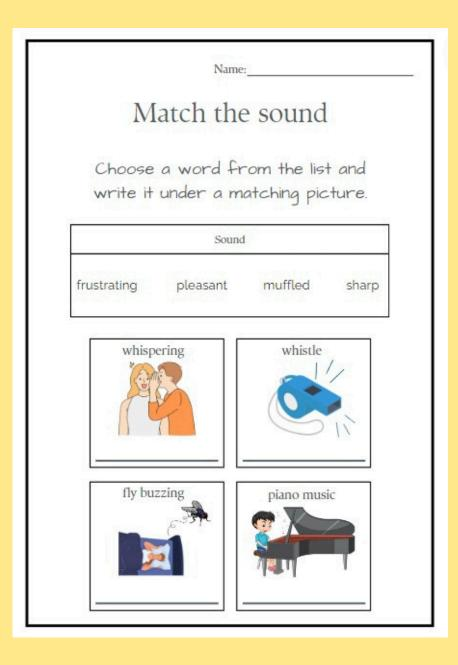
- <u>9-word version</u>
- <u>4-word version (differentiated option)</u>
- <u>9-word answer sheet</u>
- 4-word answer sheet

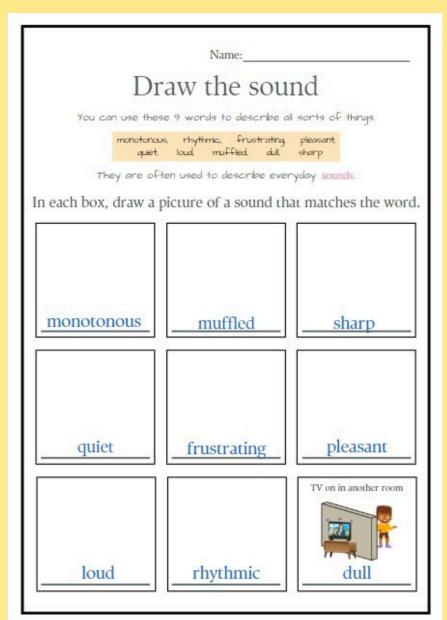
Draw The Sound


- 9-word version
- <u>4-word version (differentiated option)</u>

Click on the 'Descriptive Words' image above to download the 'Match the Sound' file









Activity 6 - Music Genres

Here are ten different song genres.

Listen to a snippet of each song.

Which genre do you like the most and least? Why?











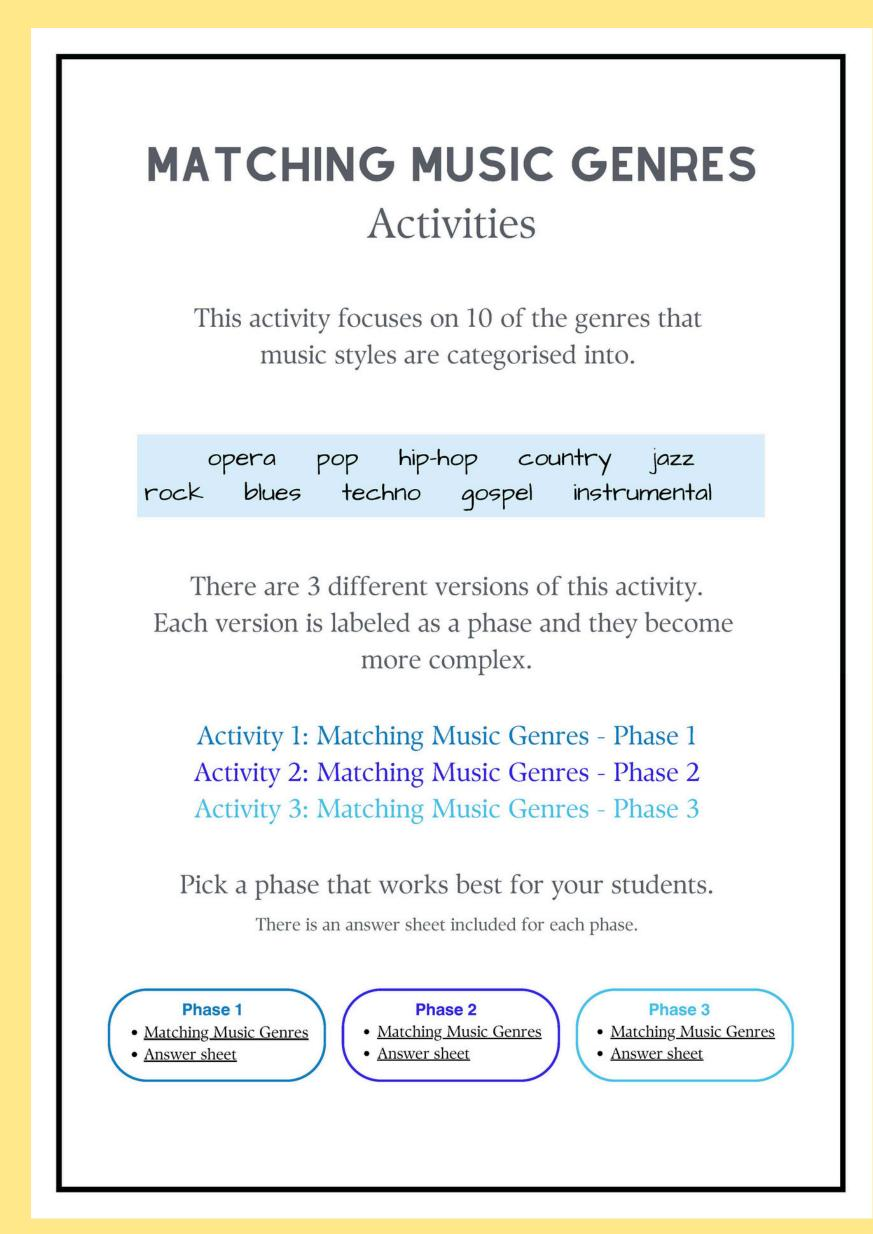












Click on the 'Matching Music Genres' image above to download the file

